REGISTRAR of VOTERS **Neal Kelley**





Game changing legislation will fundamentally transform how we vote





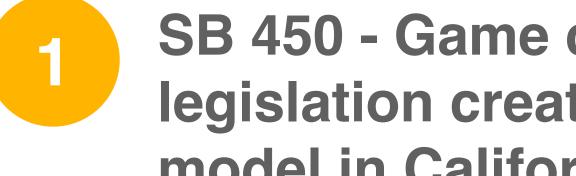
SB 450 was introduced as a part of a sweeping collection of election reforms designed to improve the voter experience.











SB 450 - Game changing legislation created a vote center model in California




Every voter will receive a vote-bymail ballot and will create large vote centers with ballot drop off locations



Voters Choice Act (VCA) will roll out in 2018 with several counties in California

Voters Choice Act EC 4005 et al.



2 year bill



SAME DAY REPLACEMENT BA TS UP **BALLOT STATUS CFCC** ACI DROP BOXES S BALLOT ACCESS PARTY INFO **SERVICES** LL., **CUSTOMER SERVICE** DATE



Counties Permitted to Adopt in 2018



Calaveras Inyo Madera Napa Nevada Orange Sacramento

San Luis Obispo San Mateo Santa Clara Shasta Sierra Sutter Tuolumne







DEVELOP DRAFT PLAN Plan for Equipment Massive Outreach



E 29 EVERY VOTER RECEIVES VOTE-BY-MAIL BALLOT



E 10 - E 5 Vote center for every 50,000 voters



E 4 - E DAY VOTE CENTER for EVERY 10,000 VOTERS





ORANGE COUNTY REGISTRAR OF VOTERS

Sample Vote Center and Ballot Drop-off Box Distribution

Vote centers distributed in precinct areas with 75% percentile registration counts (over 966 voters per precinct).

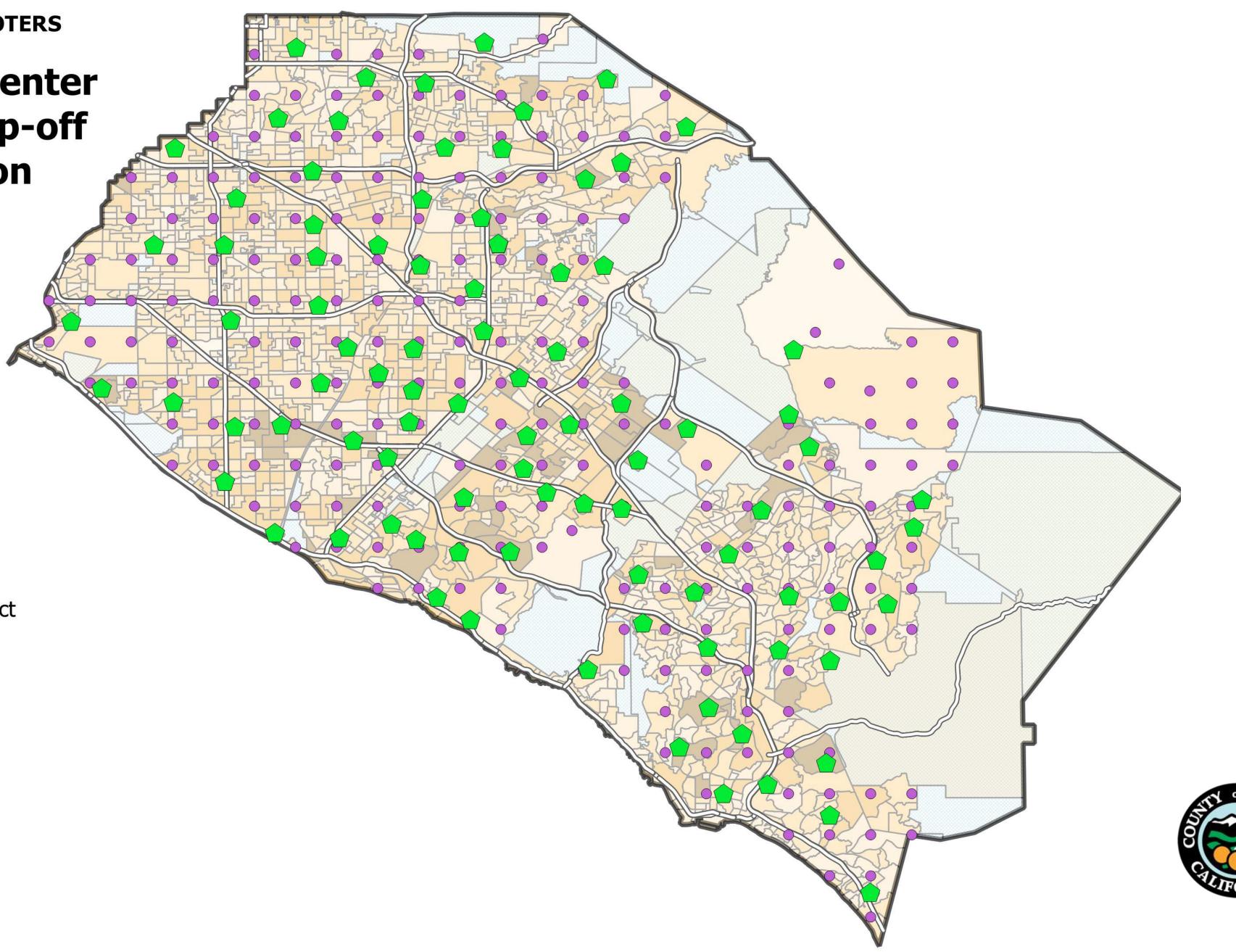
Straight-line distance from ballot drop-off boxes: Average: 1.7 miles Farthest: 3 miles

Ballot drop-off box locations do not cover current mailballot precincts.

Legend

Registered Voters by Precinct

- 0
 1 328
 328 733
 733 1090
 1090 1670
 1670 2787
 Mail-Ballot Precinct
 Symbols
 Vote Centers
- Ballot Drop-off Boxes





NOBLE SOLUTIONS "POP UP" VOTING





8 - HOURS PER DAY 7 A.M. - 8 P.M. on EDAY





BILINGUAL ASSISTANCE IN EACH VOTE CENTER





ONE BALLOT DROP BOX FOR EVERY 15,000 VOTERS





ORANGE COUNTY REGISTRAR OF VOTERS

Sample Vote Center and Ballot Drop-off Box Distribution

General 2014 Voter Turnout

Vote centers distributed in precinct areas with 75% percentile registration counts.

Straight-line distance from ballot drop-off boxes: Average: 1.7 miles

Ballot drop-off box locations do not cover current mailballot precincts.

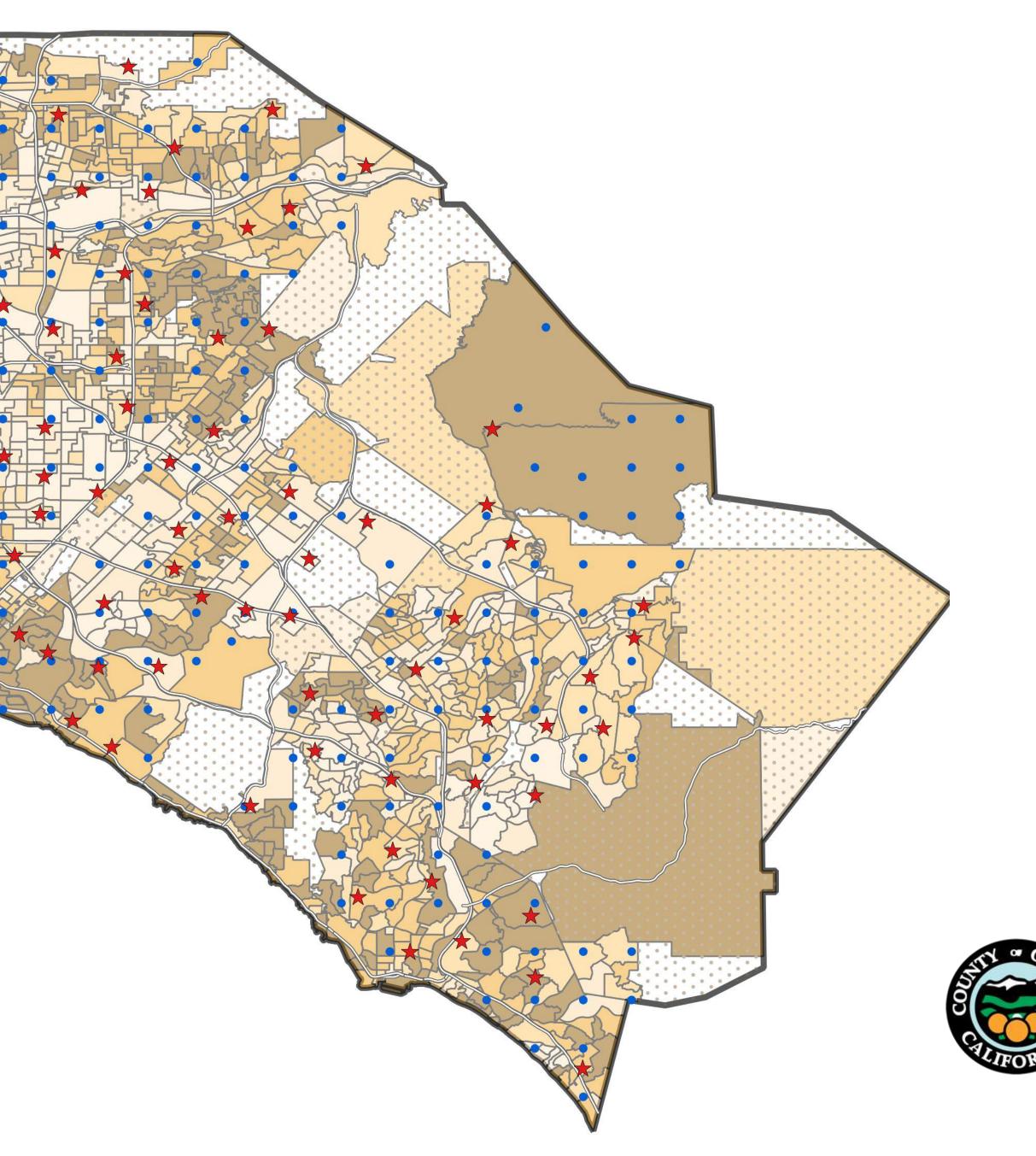
Legend

Voter Turnout, General 2014

- 0.00
- 0.00 0.36
- 0.36 0.42
- 0.42 0.48
- 0.48 0.54
- 0.54 1.00
- Mail Ballot

Symbols

- ★ Vote Centers
- Ballot Drop-off Boxes







ORANGE COUNTY REGISTRAR OF VOTERS

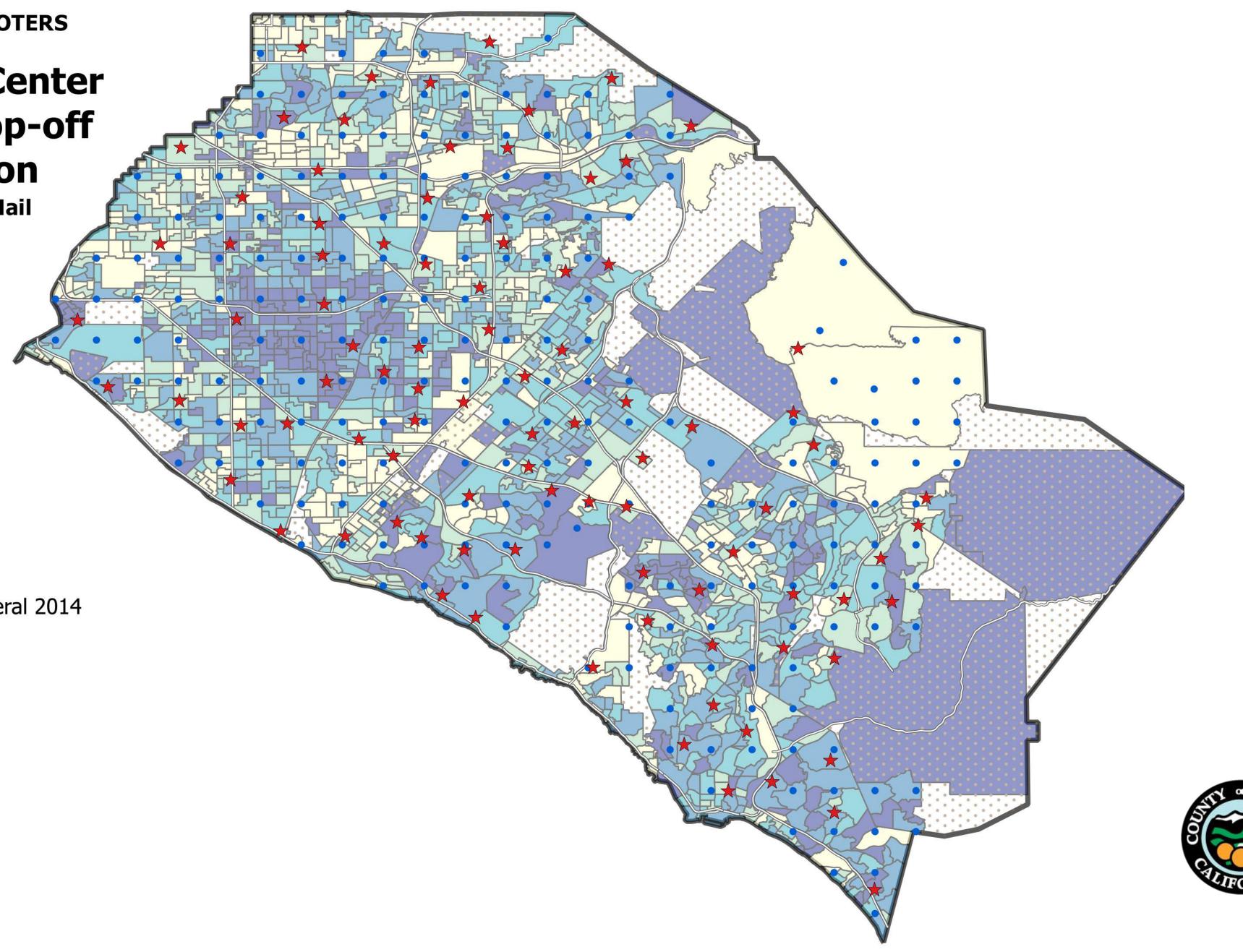
Sample Vote Center and Ballot Drop-off Box Distribution

General 2014 Vote-by-Mail Turnout

Vote centers distributed in precinct areas with 75% percentile registration counts.

Straight-line distance from ballot drop-off boxes: Average: 1.7 miles

Ballot drop-off box locations do not cover current mailballot precincts.



Legend

Vote-by-Mail Turnout, General 2014

- 0.00
- 0.0000 0.5359
- 0.5359 0.5794
- 0.5794 0.6201
- 0.6201 0.6761
- 0.6761 1.0000
- Mail Ballot

Symbols

- ★ Vote Centers
- Ballot Drop-off Boxes
- ----- Freeways



THREE ACCESSIBLE DEVICES PER VOTE CENTER





E-POLL BOOKS TO ACCESS VOTER INFO

1001100010001



DRAFT PLAN MUST BE DEVELOPED





VOTE CENTER PLACEMENT DROP BOX PLACEMENT OUTREACH PLAN



14 DAY REQUIREMENT PALOOZA Several requirements for 14 day action items



14 DAY PUBLIC COMMENT PERIOD



HOLD PUBLIC MEETING TO CONSIDER DRAFT PLAN



IF CHANGES 14 ADDITIONAL DAYS OF PUBLIC COMMENT



SUBNIT PLAN To secretary of state



SOS MUST ACT WITHIN 14 DAYS





REASONABLE CHANGES TO PLAN WITHIN 120 DAYS





ADVANTAGES (



CHALLENGES





NUCH MORE CONVENIENT











EASY DROP OFF For Ballots





EMPLOYEES NOT POLL WORKERS





EFFCENCY IMPROVEMENT





PROVISIONAL BALLOTS REDUCED







REDUCED COSTS





ACCESSIBLE SITES





INCREASED TURNOUT





CHANGING VOTER BEHAVIOR





CHALLENGES LOCATING VOTE CENTERS





CHALL ENGES ADJUSTING FOR PEAK DEMANDS





CHALLENGES Servicing drop boxes



Visit Us Online





🕑 @ocregistrar 🖵 ocvote.com 🗧 facebook.com/OCROV





Cocvote.com



